Mizuho EMEA G4 Forecast Update

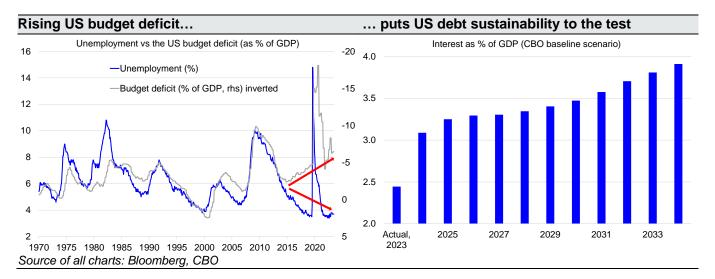
Colin Asher Senior Economist <u>colin.asher@mhcb.co.uk</u> | +44 20 7012 5262/+44 7387 139164 MIZHO

Initial thoughts on a potential Trump presidency

This month we roll our forecasts by one quarter to include Q1-25. By the end of the first quarter next year, the next US presidency will already be 2 months old – well into the 100-day period that many administrations target for getting things done. We acknowledge that 1) it is early to be thinking about an election that doesn't take place until November; 2) it is rare for one of the candidates to be facing so many legal problems (which makes the outcome more uncertain than usual); and 3) aside from his initial presidential election victory in 2016, the Republicans have tended to underperform with Trump at the helm.

The polls point to a Trump victory in the presidential contest, and in that event, we see a decent chance of a Republican sweep of Congress too. This is our base case for now, although it's not one we hold an especially strong view on. Plenty can change in coming months. Nonetheless, our forecasts should reflect our base case and thus we make some preliminary assumptions about what a Trump victory/Republican clean sweep would mean for financial markets. Fiscal policy will likely be looser under such circumstances. Indeed, this seems likely if either party gets its hands fully on the levers of power. In contrast, a split Congress would make significant additional spending less likely. Our US colleagues estimate that the FY25 deficit would be up to 10% wider vs the current CBO baseline under a Trump/Republican Congress combination. Many of the tax cuts in the 2017 Tax Cuts and Jobs Act, which mostly expire in 2025, will likely be extended, while significant revenue-raising measures seem unlikely.

With our 2024 US GDP forecast implying growth already around trend, it seems likely that this boost to activity will be mainly inflationary. We have pushed up our end-2025 GDP and CPI forecasts marginally and lowered our unemployment forecast a little too. The labour market remains robust throughout the forecast period. We suspect that higher inflation will mean that Fed policy has limited scope to ease in 2025. Tariffs will likely mimic a modest supply-side shock nudging prices a little higher too. Higher yields and a steeper curve seem more likely given the above developments but how about the US dollar? We suspect that US equity and credit markets will remain solid in the wake of the election. In turn, we think that, at least initially, this is positive for the US dollar as the market focuses on nominal policy rates, but in time the inflationary backdrop may start to weigh on the greenback. Elsewhere, we are now less upbeat JPY in the wake of soft Q4 GDP data and continue to see GBP performing well, despite the technical recession in Q4, which we see as already in the rear-view mirror.



EUR markets

Macro – Looking forward to a firmer H2

- The eurozone avoided recession with Q4 GDP coming in flat. However, activity remains weak, and we expect mildly negative growth in Q1 before a pick-up in Q2. The PMI has bottomed out, albeit at levels that imply contraction. Financial conditions remain tight, while money and credit metrics still point to subdued activity. The EU fiscal agreement in December will limit the scale of any fiscal contraction.
- Despite the prolonged period of below-trend growth, the labour market remains tight, with the unemployment rate at the cycle low in January. Labour hoarding is hitting productivity, which in turn will keep unemployment lower and inflation higher than it otherwise would have been. Our eurozone forecasts are unchanged this month.
- Jan-23 Oct-23 Headline inflation has been volatile and sits at 2.6%YoY in February. Core inflation is coming down more slowly and sits at 3.1%YoY. The labour market remains a source of upside inflation risk for now. Indeed, the ECB expects almost no change in unemployment and elevated wage growth through late 2024. We look for headline CPI growth to average 2.2% in 2024 and to be close to target in 2025.

7.20

7.10

7.00

6.90

6.80

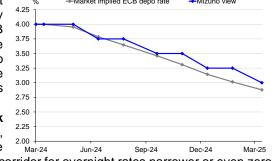
6 70

6.60

6.50

Policy – ECB aiming for summer. Weak data a risk.

The ECB left policy rates unchanged in January. Subsequent to that meeting, a number of ECB speakers have noted that June is the likely timing for a first rate cut. Current core CPI remains elevated, the ECB is upbeat on the labour market and there is a desire to see Q1 wage data that will not be available at the time of the April ECB meeting. To us, this means that either the activity data or the price data need to be very weak to push the ECB to ease earlier. Sluggish activity implies some risk of an April move, even if it is not our base case.

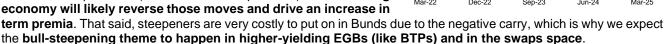


The ECB is expected to announce their new operational framework in spring. We expect them to opt for a "demand-driven floor system", where banks tap the ECB's liquidity lines whenever they need to. The

rate at which banks borrow is also expected to decrease, making the corridor for overnight rates narrower or even zero. This will likely offset part of the ongoing liquidity squeeze from the QT front, provide abundant liquidity to the Eurosystem and have a widening impact on the EE basis, with ESTR likely continuing to remain leaky in periods of stress.

Rates - Buy the dip into the first ECB cut

- The market has done a significant reassessment of the cuts priced for 2024. Current pricing of ECB cuts now looks more in line with our view. We think the room for more upside in front-end EUR yields is **limited** and think this is a good moment to position for a move lower.
- While we think that the direction for EUR rates is south, we expect YoY changes in 10yr Bund yields to be modest. The lack of a recession means rates are not likely to fall to the Covid lows. The Eurozone neutral rate will remain higher than pre-Covid times and not far away from current estimates (2.25-2.50%).
- Term premia have been easing since Q4-23, driven by a decrease in the real term premium (not inflation term premium). A recovering economy will likely reverse those moves and drive an increase in



FX – Stable near term, better prospects for EUR further out

- With the market reassessment of the easing cycle having come a long way since the start of the year, we see scope for a few months of stability in FX markets. In the back half of 2024, the growth gap should start to narrow and EUR should recover a little vs USD.
- It remains the case that official investors, such as central banks, are looking to diversify out of the US dollar and EUR is a beneficiary of this trend. EUR is also attractive for private-sector investors that avoided the single currency through the period where it had negative rates.
- Eurozone member states escaped any censure from the ratings agencies, with both Italy and France emerging with current ratings intact. We see EUR/USD around 1.10 by Q1-25.

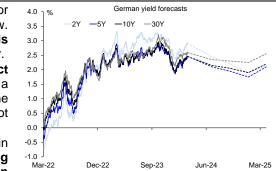
Basis – Tightening momentum fading

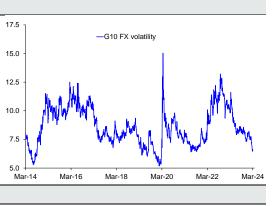
The EURUSD XCCY basis has finally become less negative. Some tightening drivers are still at play: Yankee issuance continues to look attractive to European issuers and dollar liquidity looks healthy, partially boosted by potentially slower QT in H2-24. However, the lack of a future liquidity squeeze from the ECB and how much the basis has tightened makes receiving positions more attractive, especially if the ECB cuts more aggressively than the Fed, as we expect.



Consensus forecasts for Eurozone unemployment remain low

-2024 -2025





USD markets

Macro – Too Resilient?

- In the wake of stronger-than-expected Q4-23 GDP, early Q1 momentum looks slightly above trend. We now expect looser fiscal policy in 2025 and nudge our 2025 GDP forecast 0.1pp higher.
- Labour market data do not suggest much softening. The direction of travel is weaker, but there are question marks about the pace of the slowdown. We see a mild drift higher for unemployment in coming quarters, but from a low starting point. We now see unemployment averaging 3.9% in 2024 (-0.1pp vs Feb), and 4.2% in 2025 (-0.2pp vs Feb) as fiscal policy loosens.
- Inflation risks in the US remain higher than elsewhere as growth remains above trend. There is a growing risk that Fed policy may not be tight enough to ensure inflation drops back towards 2.0% in a timely

manner. We nudge our 2024 CPI forecast up to 2.5% (+0.1pp vs Feb), reflecting stickier price developments. Our 2025 CPI forecast is now further above target, at 2.5% (+0.1pp vs Feb). Firmer growth/wider positive output gap, loose financial conditions, loose fiscal policy and the solid labour market mean the risks for the CPI are elevated.

6.00

5.75

5.50

5.25

5.00

4.75

4.50 4.25

4.00

3.75

3.50

. Mar-24

Jun-24

Policy – Fed "pause" to be almost one year long

- In recent weeks, FOMC members have stressed that there is no rush to loosen policy. They would like to be more confident that the inflation target is in reach before easing policy. Recent data are undermining any confidence that the Fed might have had on the inflation front. We continue to see the first cut from the FOMC arriving in H2. If fiscal policy loosens as we expect in 2025, then the terminal rate for the coming easing cycle will likely end with a 4 handle.
- Discussion on QT pace has already started. We expect the Fed will stick to the current \$95bn/month pace until the RRP facility approaches \$400bn. Once there, and in order to make QT more sustainable in the long run, we expect the Fed will slow the QT pace.

Sep-24 We expect the change to happen around the end of H1-24, unless reserves at the Fed tumble towards \$2.5tn and put too much pressure on US funding markets. The Fed is expected to discuss QT in more detail at the March meeting.

Rates – Capped downside in UST yields

- Looking at YTD moves, USTs have been outperforming Gilts and Bunds despite a relatively stronger macro picture. We expect this trend to reverse in the near term. Cuts priced for the coming 12 months in the SOFR strip can be pushed back a bit further, while a stronger economy and expectations of looser fiscal policy should see term premia being priced into the UST curve.
- Having said that, we expect the selloff to show more signs of exhaustion and encounter dip-buying flows as the macro backdrop softens and inflation eases further in H2-24. The rally will likely be led by the front end, driven by rate cut expectations and increasing term premia. We think that the resilience of the US economy will cap how much USTs can rally in the next 12 months. The Fed seems

to be in no rush to taper QT, which coupled with loose fiscal policy, suggests higher long-term UST yields into 2025.

FX – Near-term drift. Weaker longer term.

- Higher UST yields dragged the DXY index higher early in the year. We suspect that this dynamic is close to running its course. To date, the rise in UST yields has not been damaging for equity markets, which sit near record highs, but ongoing increases in UST yields will likely undermine equity markets and boost safe-haven demand for the greenback, which we expect to limit its downside later in the year. USD positioning is close to neutral.
- The bigger picture remains one of a softer USD, against the backdrop of declining Fed policy rates. This is especially the case in the back half of the year, when we see Fed cuts starting. However, as we do not see large moves in policy rates in 2024, we expect any decline in the US dollar to be similarly modest.

Basis – Reaching the limits of cheap dollar funding?

Despite a stronger US macro backdrop and a pick-up in geopolitical risk, borrowing dollars has not become more expensive. We expect the lower dollar premium theme will remain in the near term, which would continue to support paid positions in most pairs. However, we see risks to our cheaper USD funding view in the latter part of 2024 on the back of a slowdown in Yankee issuance, ongoing interest to own USD credit and further US macro outperformance.



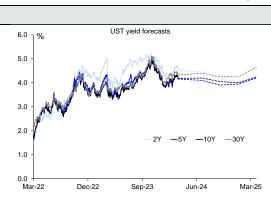


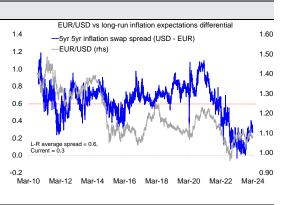
Market implied Fed Funds rate

Mizuho view

Dec-24

Mar-25





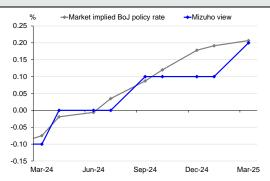
JPY markets

Macro – GDP downgrade

- Weak Q4 GDP and soft January data, most notably industrial production, mean lower 2024 GDP. It's possible that Q1 GDP comes in flat or even negative, which would mark a third consecutive quarter of decline. We now see 2024 GDP at just 0.3% (vs 0.8% previously). 2025 GDP is unchanged at 1.0%.
- Government energy subsidies run through spring. Should the subsidies end as expected, headline CPI will jump. Ex fresh food and energy CPI, a better measure of underlying price pressures, sits at 3.5%. We look for the headline CPI to average ~2.5% in 2024, helped by base effects and rising wages. 2025 CPI should be close to 2.0%
- Wage data were a little disappointing in 2023. The 2023 Shunto wage negotiations delivered the biggest wage increase in 30 years. However, small and medium-sized businesses saw much lower rates of pay growth. The 2024 spring wage round looks set to be at least as large as that in 2023 and probably a little higher. We expect wage growth in 2024 to push higher and expect that whole economy pay rates are likely to be nudging levels that the BoJ would like to see to be confident on tighter policy in coming guarters.

Policy – NIRP still in the cross hairs, despite weak macro data

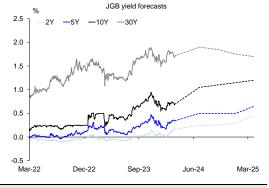
- BoJ continues to edge towards an exit from NIRP, even as the macro data are softening. Luckily for the BoJ, the soft activity data are not having much impact on prices, which remain elevated.
- The BoJ's YCC tweak in late October, which turned the hard 1.0% upper limit for 10yr JGB yields into a "reference rate", spells the end for YCC. We do not expect formal QT. Rather we expect that the BoJ will simply use the flexibility in the Rinban ops to slow purchases.
- Headline CPI will be heavily impacted by energy subsidies. The BoJ's ex fresh food and energy CPI forecast for FY25 is 1.9% - a whisker away from the BoJ's 2.0% inflation target. We expect that price pressures will remain elevated and the BoJ will up its forecast to 2.0% by April, which in turn should allow the end of NIRP. We still



see any hiking cycle in Japan as limited in scale, especially as the macro data are coming in soft. This will make a cautious BoJ even more cautious. We look for the policy rate to hit 0.2% by Q1 2025.

Rates – Upside pressure in JGB yields to continue

- The BoJ is laying the groundwork for the end to NIRP amid sluggish macro data. Expectations for tighter monetary policy are unlikely to ease, which means that front-end JGBs will remain under pressure throughout our forecast horizon. We like to tactically sell rallies.
- Bearish pressure in short-term JGB yields should play out in the 10yr sector to a greater extent; but the steepening momentum should fade once the policy shift materialises later in the year.
- The long end of the JGB curve remains steep; Japanese domestic investors are still on the sidelines despite more attractive yields. After being relatively quiet in FY23, we expect Japanese domestic investors will become more active on adding long-term JGBs in FY24. We like flatteners in 10x30s, a theme we expect to accelerate in H2-24.



G10 FX Total return YTD (%)

JPY

SEK

Interest return

Spot return

FX – Better times ahead for JPY

- We see UST yields as much closer to a near-term peak now market pricing is in line with Fed pricing. We expect a BoJ hike by the end of April. Both imply that the firmer ven backdrop that we expect is coming CHF into view. MoF remains concerned about a weaker yen. Thus, investors AUD NOK will be wary of any moves higher in USD/JPY in the near term. Moves NZD higher will be a grind, while elevated short JPY positioning implies sharper moves lower when the backdrop proves supportive. CAD
- Improvements in the trade balance should slow in coming months, EUR although any dip in oil prices will be a boon for Japan. The services GBP balance should improve a little in 2024 driven by the rebound in tourism. USD
- Valuations and positioning both suggest scope for solid gains in 2024. The yen remains cheap and we see USD/JPY at 135 by Q1-25.

Basis – Pay the USDJPY XCCY basis

Several drivers should support a tighter USDJPY XCCY basis: JPY appreciation, subdued interest from Japanese investors to buy hedged overseas assets, Yankee issuance remaining attractive for Japanese issuers and the ongoing attractiveness of JGBs and JPY SSAs swapped into USD. We especially like the belly of the curve; the long end will remain driven by x-gamma flows. The key risk for our paying view is any type of strong risk-off sentiment.



GBP markets

Macro – Slowdown already in the rear-view mirror

- UK GDP slid 0.3%QoQ in Q4, putting the UK in a recession. We suspect that the slowdown is already in the rear-view mirror. A wide range of data suggest a pick-up in early 2024, most notably the PMI data. Housing markets also look a lot more upbeat too.
- January showed limited progress on inflation at both headline and core levels. We expect much lower headline CPI in spring and summer, driven by the plunge in wholesale gas prices. We now see the CPI averaging 2.5% in 2024. A drop below 2.0% mid-year now looks likely. It will only be temporary. Sustained 2.0% inflation is likely only in 2025.
- We expect a change of government at the upcoming election, which will likely be in autumn 2024, but do not see any significant loosening of fiscal policy in the short run in the wake of the poll. The opposition have been keen to reassure voters that they will not simply open the fiscal spigot.
- The labour market, especially wages, is the key source of inflation risks and here we see some mild encouragement. Some of the leading indicators are pointing to softness, which will show up in the official data in due course. In the short run, questions over the official labour market data will see more weight placed on alternative sources.

Policy – Atop Table Mountain for a little longer

- The BoE left policy unchanged in February in a 1-6-2 vote. The vote skew remains hawkish, but most members believe rates have peaked. The BoE's new forecasts were downbeat on activity but, after a brief drop to target, they see CPI as mostly above over the forecast horizon.
- Recent rhetoric suggests no rush to lower rates even if the hawkish bias is no longer in the statement. Most members have noted the need for more certainty on the inflation outlook before easing policy. Labour markets remain tight by historical standards.
- Last month we pushed back our first cut from Q2 to Q3 and we remain comfortable with that call, despite the slide into recession. The new £100bn pace of has not delivered any upward pressure on yields as yet. The APF currently sits at ~£733bn, down from a peak of £895bn. Ramsden raised the possibility of selling the whole Gilt portfolio and substituting other assets

Rates – Buy the dip into Q2-24, but remain cautious about H2-24

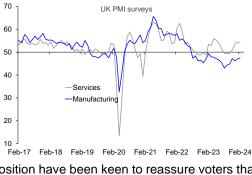
- Ongoing macro softness and inflation heading down in spring will encourage investors to **buy the dip in Gilts**. The retracement of the Q4-23 rally has already gone a decent way. We expect to see lower Gilt yields in the near term and outperformance vs USTs.
- The front end should outperform as rate cuts become a higher probability scenario, which is why **we like to add steepening exposure on any strong flattening**. The pricing of cuts for the BoE looks subdued when compared with the Fed, especially if we consider the relative underperformance of the UK economy in 2024 and 2025. Ongoing QT is another support to the steepening momentum. Inflation progress looks less promising in H2-24, which suggests that the bullish momentum in UK rates may stall and the steepening may slow.

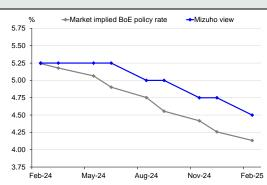
FX – Downside risks dissipating

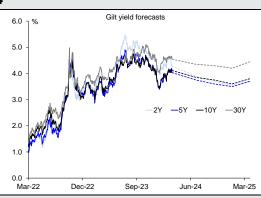
- The UK economy is outperforming the eurozone. We nudge our GBP forecast higher vs EUR on a 12-month horizon as we see UK policy rates remaining higher for longer vs the eurozone, where the scope for cutting seems larger. GBP positioning does not look especially stretched, especially for asset managers.
- The Labour Party will likely win the next election, but we do not see such a development as especially GBP negative. If anything, the opposition may be more willing to push harder to mend the relationship with the EU. Given its lack of baggage, it will likely be more successful than the current government.
- We see GBP/USD at 1.35 and EUR/GBP at 0.81 by Q1-25.

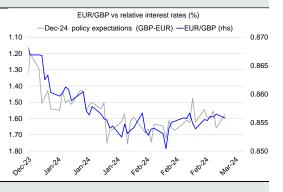
Basis – Brace for more steepening; paying drivers still at play

 There are several drivers that will likely continue to support a tighter GBPUSD XCCY basis and a steeper GBPUSD XCCY curve: more certainty on the BoE's reaction function, lower GBP rates vol that keeps attracting demand to add GBP fixed income assets, cheaper USD funding and ongoing popularity of reverse GBP issuance. Additionally, GBPUSD XCCY basis has still room to move tighter, towards the 2021 highs – risk-reward to pay the dips remains.









Mizuho EMEA Forecasts (as of 1 March)

FX forecasts	Current	End-Q2 24	End-Q3 24	End-Q4 24	End-Q1 25
USD/JPY	150	144	140	135	135
EUR/USD	1.08	1.09	1.10	1.11	1.10
GBP/USD	1.27	1.32	1.34	1.36	1.35
EUR/GBP	0.86	0.83	0.82	0.82	0.81
EUR/JPY	163	157	154	150	149
GBP/JPY	189	190	188	184	182
Bond forecasts (%)	Current	End-Q2 24	End-Q3 24	End-Q4 24	End-Q1 25
United States					
Policy rate	5.375	5.25~5.50	5.00~5.25	4.75~5.00	4.75~5.00
2yr	4.53	4.45	4.15	4.05	4.20
5yr	4.16	4.10	3.90	3.95	4.20
10yr	4.18	4.20	4.05	4.00	4.25
30yr	4.33	4.40	4.25	4.25	4.65
Eurozone/Bund					
Policy rate/Deposit rate	4.50/4.00	4.25/3.75	4.00/3.50	3.75/3.25	3.50/3.00
2yr	2.89	2.45	2.20	1.90	2.15
5yr	2.43	2.10	1.95	1.75	2.10
10yr	2.41	2.15	2.05	1.90	2.20
30yr	2.55	2.35	2.30	2.25	2.55
Japan					
Policy rate	-0.1	0.0	0.1	0.1	0.2
2yr	0.18	0.25	0.25	0.30	0.45
5yr	0.37	0.50	0.50	0.50	0.65
10yr	0.71	1.05	1.10	1.15	1.20
30yr	1.74	1.90	1.85	1.75	1.70
United Kingdom					
Policy rate	5.25	5.25	5.00	4.75	4.50
2yr	4.28	3.90	3.70	3.55	3.70
5yr	4.03	3.75	3.60	3.50	3.70
10yr	4.11	3.85	3.75	3.60	3.80
30yr	4.54	4.35	4.30	4.20	4.45
Macro forecasts (%)	2023		2024		2025
United states					
Real GDP	2.5		2.0		1.5
CPI	4.1		2.5		2.5
Unemployment rate	3.6		3.9		4.2
Eurozone					
Real GDP	0.5		0.1		1.0
CPI	5.5		2.2		2.0
Unemployment rate	6.5		6.7		6.8
Japan					
Real GDP	1.9		0.3		1.0
CPI	3.3		2.5		1.9
Unemployment rate	2.6		2.5		2.4
United Kingdom					
Real GDP	0.3		0.6		1.4
CPI	7.4		2.5		2.0
Unemployment rate	4.0		4.4		4.6

Note: Real GDP, CPI and unemployment rates are on an annual average basis.

This publication has been prepared by Mizuho Bank, Ltd. ("Mizuho") and represents the views of the author(s). It has not been prepared by an independent research department and it has not been prepared in accordance with legal requirements in any country or jurisdiction designed to promote the independence of investment research and is not subject to any prohibition on dealing ahead of the dissemination of investment research.

This publication is not a "research report" as defined in Commodity Futures Trading Commission ("CFTC") Regulations 1.71 and 23.605 promulgated pursuant to the U.S. Commodity Exchange Act and is not intended to provide information upon which to base a decision to enter into a derivatives transaction regulated by the CFTC. Any discussion in this publication of derivatives is limited to commentary on economic, political, or market conditions and statistical summaries of multiple companies' financial data, which may include lists of current ratings.

This publication is not intended to be relied upon as advice to investors or potential investors and does not take into account investment objectives, financial situation or needs of any particular investor. It is not intended for persons who are Retail Clients within the meaning of the United Kingdom's Financial Conduct Authority rules nor for persons who are restricted in accordance with US, Brazilian, Japanese, Singapore or any other applicable securities laws. This publication has been prepared for information purposes only and is not intended by Mizuho to market any financial instrument, product or service or serve as a recommendation to take or refrain from taking any particular course of action or participate in any trading or other strategy. This publication is not an offer to buy or sell or a solicitation of any offer to buy or sell any security or any of the assets, businesses or undertakings described herein, or any other financial instrument, nor is it an offer to participate in any trading or other strategy nor a disclosure document under applicable laws, rules, regulations or guidelines. These materials and the content of any related presentation are confidential and proprietary and may not be passed on to any third party and are provided for informational purposes only. As a general rule you will not have a right to terminate early any transaction entered into – if you wish to do so, losses may be incurred by you Mizuho shall have no liability for any losses you may incur as a result of relying on the information herein or in any related presentation.

The information contained in this publication may not be current due to, among other things, changes in the financial markets or economic environment. Mizuho has no obligation to update any information contained in this publication. Past performance is not indicative of future performance.

This Publication has not been nor will be submitted to, or reviewed by, any regulatory authority. Without limiting the generality of the foregoing, nothing contained herein is in any way intended by Mizuho to offer, solicit and/or market any financial instrument, product or service, or to act as any inducement to enter into any contract or commitment whatsoever. A recipient must complete its own independent analysis of the financial instrument, product or service and receive all information it requires to make its own decision, investment or otherwise, including, where applicable, a review of any prospectus, prospectus supplement, offering circular or memorandum describing such item. The information contained in this Publication has been obtained from public sources and such information is believed to be correct and reliable but has not been independently verified.

United Kingdom / European Economic Area: In the UK, Mizuho is authorised by the Prudential Regulation Authority and subject to regulation by the Financial Conduct Authority and limited regulation by the Prudential Regulation Authority. Details about the extent of MHBK's regulation by the Prudential Regulation Authority are available upon request. This publication may also be distributed by Mizuho International plc ("MHI"). MHI is authorised by the Prudential Regulation Authority and the Prudential Regulation Authority.

Singapore: Mizuho is licensed as a bank under the Banking Act (Chapter 19) of Singapore, and is regulated by the Monetary Authority of Singapore.

Japan: Mizuho is authorised and regulated by the Financial Services Agency of Japan.

United States: This publication is not a "research report" as defined in Commodity Futures Trading Commission ("CFTC") Regulations 1.71 and 23.605. The content of publications distributed by Mizuho Securities USA Inc. ("MSUSA") is the responsibility of MSUSA. The content of publications distributed directly to US customers by Mizuho is the responsibility of Mizuho. US investors must effect any order for a security that is the subject of this report through MSUSA.

Brazil: Banco Mizuho do Brazil S.A. is authorized to operate and regulated by the Brazilian Central Bank.

This publication is available free of charge to clients. However, if you no longer wish to receive it then please specifically request to unsubscribe from the distribution list.

© 2018 Mizuho Bank Ltd